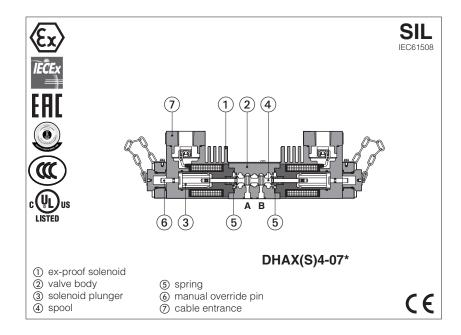


# Stainless steel ex-proof solenoid directional valves

on-off, direct, spool type - ATEX, IECEx, EAC, PESO, CCC or cULus



#### **DHAX, DHAXS**

Ex-proof, spool type, directional solenoid valves made in two different stainless steel executions for corrosive environments and fluids.

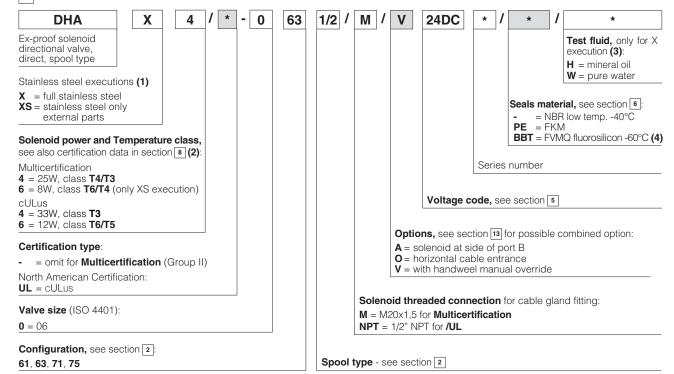
- Y full stainless steel for external and internal parts, to withstand extreme and corrosive environmental conditions, and to ensure full compatibility also with water base and special fluids.
- •XS stainless steel only for external parts to withstand extreme and corrosive environmental conditions.

Ex-proof stainless steel solenoids are provided, with ATEX, IECEx, EAC, PESO, CCC Multicertification or cULus North American certification, see sect. 8.

DHAX and DHAXS are **SIL** compliance with IEC 61508 (TÜV certified)

Size: 06 - ISO 4401 4/3 and 4/2 way Max flow: up to 70 l/min Max pressure: 350 bar

# 1 MODEL CODE

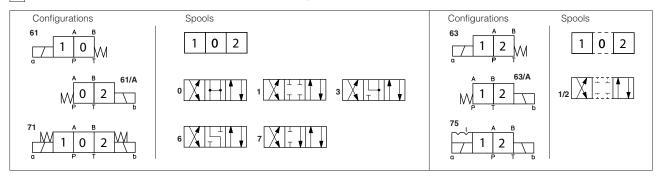


- (1) See section 6 for materials specification.
- (2) 6 and 4 versions differ only for the coil power, see power consumption at section [5] and operating limits at section [15]
- (3) DHAX valves in full stainless steel execution are factory tested with mineral oil or pure water in order to avoid the contamination of the end user system. At the end of each valve model code must be specified the type of fluid to be used in the valve's testing: "H" for hydraulic oil or "W" for pure water.
- (4) Only for Multicertified valves in full stainless steel "X" execution (not available for valves with UL certification)

### 1.1 Summary of available models

Valve ex	Valve execution Multicertification cULus		Multicertification cULus Max flow		cULus		Max pressure
Х	XS	Tclass	Power	Tclass	Power	(l/min)	(bar)
DHAX4	DHAXS4	T4, T3	25W	T3	33W	70	350
-	DHAXS6	T6, T4	8W	T6, T5	12W	60	330

# 2 CONFIGURATIONS AND SPOOLS (representation according to ISO 1219-1)



### 3 GENERAL CHARACTERISTICS

Assembly position / location	ny position					
Subplate surface finishing	Roughness index Ra 0,4 - flatness ratio 0,01/100 (ISO 1101)					
MTTFd values according to EN ISO 13849	50 years, for further details see technical table P007					
Ambient temperature	<b>Standard</b> = $-40^{\circ}$ C ÷ $+70^{\circ}$ C <b>/PE</b> option = $-20^{\circ}$ C ÷ $+70^{\circ}$ C <b>/BBT</b> option = $-60^{\circ}$ C ÷ $+70^{\circ}$ C					
Storage temperature range	<b>Standard</b> = $-40^{\circ}$ C ÷ $+80^{\circ}$ C <b>/PE</b> option = $-20^{\circ}$ C ÷ $+80^{\circ}$ C <b>/BBT</b> option = $-60^{\circ}$ C ÷ $+80^{\circ}$ C					
Compliance	Explosion proof protection, see section 8 -Flame proof enclosure "Ex d" -Dust ignition protection by enclosure "Ex t"					
	SIL to IEC 61508: 2010, see section PROHS Directive 2011/65/EU as last update by 2015/65/EU REACH Regulation (EC) n°1907/2006					

### 4 HYDRAULIC CHARACTERISTICS

Max operating pressure	Ports P,A,B: <b>350</b> bar; Port T <b>210</b> bar	
Rated flow	See diagrams Q/∆p at section 14	
Max flow	DHAX4 = 70 I/min DHAXS4 = 70 I/min DHAXS6 = 60 I/min See operating limits at section 15	

The pressure at T port makes difficult the manual override operation that can be possible only if its value is lower than 50 bar

# 5 ELECTRICAL CHARACTERISTICS

Valve type		DHAXX4 DHAXS4 DHAXS6		DHAX4 <b>/UL</b> DHAXS4 <b>/UL</b>	DHAXS6/UL	
Voltage code (1)		12DC, 24DC, 48DC, 110DC, 125DC, 220DC		12DC, 24DC, 110DC, 125DC, 220DC		
	VAC 50/60 Hz ±10%	12AC, 24AC, 1	10AC, 230AC	12AC, 24AC, 110AC, 230AC		
Power consumption at 20°C		25W	8W	33W	12W	
Coil insulation		class H				
Protection degree with relevant cable gland		IP66/67 to DIN EN60529 raintight enclosure, UL approved			re, UL approved	
Duty factor		100%				

<sup>(1)</sup> For alternating current supply a rectifier bridge is provided built-in the solenoid.

For power supply frequency 60 Hz, the nominal supply voltage of solenoids 110AC and 230AC must be 115/60 and 240/60 respectively

# 6 MATERIALS SPECIFICATION

Valve code	code Solenoid Valve body Internal parts		Spring	Seals			
valve cou	housing	valve body	internal parts	Spring	std	/PE	/BBT
DHAX	AISI 630	AISI 316L	AISI 316L, 420B, 440C, 430F	AISI 302	NBR 70 Sh low temp	FKM (viton)	FMVQ (fluorosilicon)
DHAXS	AISI 630	AISI 316L	Carbon steel	AISI 302	NBR 70 Sh low temp	FKM (viton)	-

# 7 SEALS AND HYDRAULIC FLUIDS - for other fluids not included in below table, consult our technical office

Seals, recommended fluid temperature (1)	NBR low temp. seals (standard) = -40°C ÷ +60°C  FKM seals (/PE option) = -20°C ÷ +80°C  FVMQ seals (/BBT option) = -60°C ÷ +60°C				
Recommended viscosity	15÷100 mm²/s - max allowed range 2.8 ÷ 500 mm²/s min = 0,9 mm²/s for X full stainless steel execution with pure water				
Max fluid contamination level	ISO4406 class 20/18/15 NAS1638 class 9, see also filter section at www.atos.com or KTF catalog				
Hydraulic fluid	Suitable seals type	Classification	Ref. Standard		
Mineral oils	NBR low temp., FKM, FVMQ	HL, HLP, HLPD, HVLP, HVLPD	DIN 51524		
Flame resistant without water	FKM, FVMQ	HFDU, HFDR	ISO 12922		
Flame resistant with water (2)	NBR low temp.	HFA-E, HFA-S, HFB, HFC	100 12922		

<sup>(1)</sup> The operating temperature of the fluid must be compatible with the maximum viscosity range allowed for the valve

# (2) Performance limitations in case of flame resistant fluids with water: -max operating pressure = 210 bar -max fluid temperature = 50°C

The ignition temperature of the hydraulic fluid must be 50°C higher than the max solenoid surface temperature

# 8 CERTIFICATION DATA

### 8.1 Certification data for ambient temperature range -40 ÷ +70°C

Valve type	DHAX4 DHAXS4		DHAXS6		DHAX4 <b>/UL</b> DHAXS4 <b>/UL</b>	DHAXS6/UL	
Certifications		Multicertification Group II			North American		
Certifications	ATE	K IECEX E	AC PESO CCC cU		Lus		
Solenoid certified code	OAKX OAKX		OAXS/WP OAKX/EC/WP OAXS		OAXS	XS/EC/WP	
Temperature class	T4	Т3	T6	T4	T3	T6	T5
Surface temperature	≤ 85 °C	≤ 135 °C	≤ 85 °C	≤ 135 °C	≤ 200 °C	≤ 85 °C	≤ 100 °C
Ambient temperature	-40 ÷ +45 °C	-40 ÷ +70 °C	-40 ÷ +45 °C	-40 ÷ +70 °C	-40 ÷ +70 °C	-40 ÷ +55 °C	-40 ÷ +70 °C

### 8.2 Certification data for ambient temperature range -60 ÷ +70°C (valves with option /BBT)

Valve type	DHAX4 <b>/BBT</b>				
Certifications	Multicertification Group II  ATEX IECEX EAC PESO CCC				
Solenoid certified code	OABKX/WP				
Temperature class	T4	Т3			
Surface temperature	≤ 85 °C	≤ 135 °C			
Ambient temperature	-60 ÷ +45 °C	-60 ÷ +70 °C			

### 8.3 Certificates and applicable standards

0	Multicertific	ation Group II	North American
Certifications	ATEX IECEX E	EAC PESO CCC	cULus
Type examination certificate (1)	ATEX: CESI 02 ATEX 014 IECEx: IECEx CES 10.0010 EAC: TC RU C-IT. 08.B.01 PESO: P391133/1 CCC: 2020322307003240	784	20170324 - E366100
Method of protection	ATEX, EAC Ex II 2G Ex d IIC T6/T4/T3 Ex II 2D Ex tb IIIC T85°C/T  IECEX Ex db IIC T6/T4/T3 Gb Ex tb IIIC T85°C/T200°C D  PESO Ex II 2G Exd IIC T6/T4/T3 Gb CCC Ex d IIC T6/T4/T3 Gb Ex tD A21 IP66/IP67 T85°C/T135°C/T200°C	'200°C Db	UL 1203     Class I, Div.I, Groups C & D     Class I, Zone I, Groups IIA & IIB
Applicable standards	EN 60079-0 EN 60079-1 EN 60079-31	IEC 60079-0 IEC 60079-1 IEC 60079-31	UL 1203 and UL429, CSA 22.2 n°30-1986 CSA 22.2 n°139-13
Cable entrance:	M2	20x1,5	1/2" NPT ANSI/ASME B46.1

<sup>(1)</sup> The type examinator certificates can be downloaded from www.atos.com

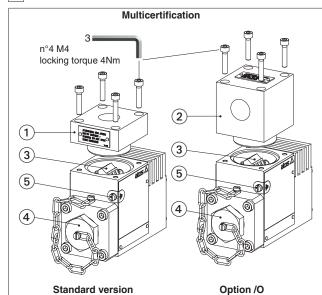
WARNING: service work performed on the valve by the end users or not qualified personnel invalidates the certification

### 9 SIL compliance with IEC 61508: 2010

DHAX and DHAXS meets the requirements of:

- SC3 (systematic capability)
- max SIL 2 (HFT = 0 if the hydraulic system does not provide the redundancy for the specific safety function where the component is applied)
- max SIL 3 (HFT = 1 if the hydraulic system provides the redundancy for the specific safety function where the component is applied)

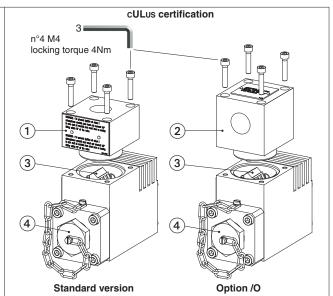
### 10 EX PROOF SOLENOIDS WIRING



- ① cover with threaded connection for vertical cable gland fitting
- ② cover with threaded connection for horizontal cable gland fitting
- 3 terminal board for cables wiring
- 4 standard manual override protected by cap
- (5) screw terminal for additional equipotential grounding



PCB 3 poles terminal board suitable for wires cross sections up to 2,5 mm² (max AWG14)



- ① cover with threaded connection for vertical cable gland fitting
- ② cover with threaded connection for horizontal cable gland fitting
- 3 terminal board for cables wiring
- 4 standard manual override protected by cap



### Pay attention to respect the polarity

- 1 = Coil + PCB 3 poles terminal board sugge-
- 2 = GND sted cable section up to 1,5 mm<sup>2</sup> 3 = Coil - (max AWG16), see section 11 note 1

alternative GND screw terminal connected to solenoid housing

# 11 CABLE SPECIFICATION AND TEMPERATURE

### Multicertification

Power supply: section of coil connection wires = 2,5 mm<sup>2</sup>

**Grounding:** section of internal ground wire = 2,5 mm<sup>2</sup> section of external ground wire = 4 mm<sup>2</sup>

## cULus certification:

- Suitable for use in Class I Division 1, Gas Groups C
- Armored Marine Shipboard Cable which meets UL 1309
- Tinned Stranded Copper Conductors
- Bronze braided armor
- Overall impervious sheath over the armor

Any Listed (UBVZ/ UBVZ7) Marine Shipboard Cable rated 300 V min, 15A min. 3C 2,5 mm² (14 AWG) having a suitable service temperature range of at least -40°C to +110°C

**Note 1:** For Class I wiring the 3C 1,5 mm<sup>2</sup> AWG 16 cable size is admitted only if a fuse lower than 10 A is connected to the load side of the solenoid wiring.

### 11.1 Cable temperature

The cable must be suitable for the working temperature as specified in the "safety instructions" delivered with the first supply of the products.

#### Multicertification

Solenoid code	Max ambient temperature [°C]	Temperature class	Max surface temperature [°C]	Min cable temperature
OA(B)X	45 °C	T6	85 °C	not prescribed
OA(B)XS	70 °C	T4	135 °C	90 °C
	45 °C	T4	85 °C	100 °C
OA(B)KX	50 °C	T3	200 °C	100 °C
OA(B)KXS	60 °C	T3	200 °C	120 °C
	70 °C	T3	200 °C	130 °C

### cULus certification

Solenoid code	Max ambient temperature [°C]	Temperature class	Max surface temperature [°C]	Min cable temperature
OAX/EC	55 °C	T6	85 °C	100 °C
OAXS/EC	70 °C	T5	100 °C	100 °C
OAKX/EC	55 °C	T3	200 °C	115 °C
OAKXS/EC	70 °C	Т3	200 °C	140 °C

# 12 CABLE GLANDS - only Multicertification

Cable glands with threaded connections M20x1,5 for standard or armoured cables have to be ordered separately, see tech. table **KX800 Note**: a Loctite sealant type 545, should be used on the cable gland entry threads

# 13 OPTIONS

**A** = solenoid at side of port B (for single solenoid valves)

O = horizontal cable entrance, to be selected in case of limited verical space

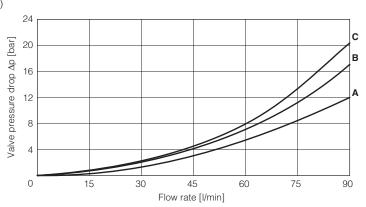
V = with handweel manual override

#### 13.1 Possible combined options

AO, AV, OV, AOV

### **14 Q/∆p DIAGRAMS** (based on mineral oil ISO VG 46 at 50°C)

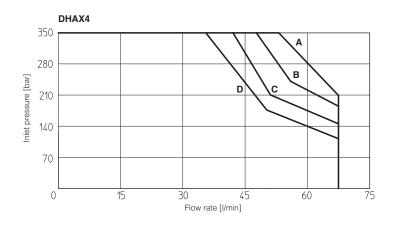
Flow direction Spool type	Р→А	Р→В	А→Т	В→Т	P→T
0	Α	А	В	В	С
1	С	В	В	В	
3	С	С	Α	Α	
1/2	С	С	С	С	
6, 7	С	С	С	С	



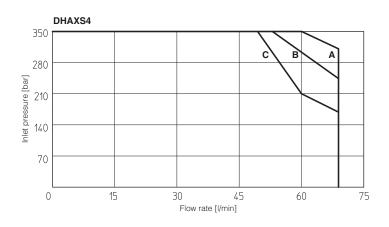
### 15 OPERATING LIMITS (based on mineral oil ISO VG 46 at 50°C)

The diagram have been obtained with warm solenoids and power supply at lowest value ( $V_{nom}$  -10%). The curves refer to application with symmetrical flow through the valve (i.e.  $P \rightarrow A$  and  $B \rightarrow T$ ). In case of asymmetric flow the operating limits must be reduced.

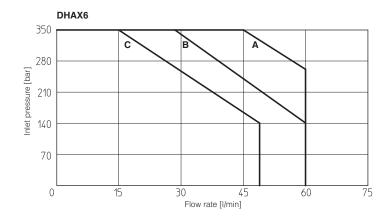
Valve type	Curve	Spool type
DHAX4	А	0 , 1
	В	3
	С	1/2
	D	6, 7



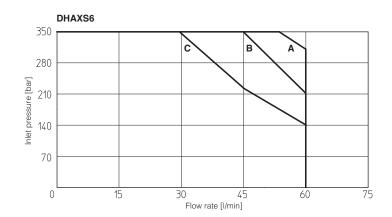
Valve type	Curve	Spool type
	А	0, 1, 3
DHAXS4	В	1/2
	С	6, 7



Valve type	Curve	Spool type
DHAX6	А	0
	В	1, 1/2
	С	3, 6, 7



Valve type	Curve	Spool type
DHAXS6	А	0
	В	1, 1/2
	С	3, 6, 7



# 16 FASTENING BOLTS AND SEALS

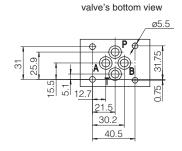
	DHAX, DHAXS
<u> </u>	Fastening bolts:
	4 socket head screws M5x50-A4-70
	Tightening torque = 5,5 Nm
	Seals:
	4 OR 108;
	Diameter of ports P, A, B, T: Ø 7,5 mm (max)

### 17 INSTALLATION DIMENSIONS [mm]

ISO 4401: 2005

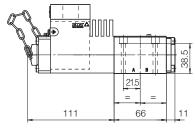
Mounting surface: 4401-03-02-0-05

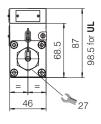
Mass [kg]		
DHAX(S)**-06*	2,9	
DHAX(S)**-06*/V	3	
DHAX(S)**-07*	4,6	
DHAX(S)**-07*/V	4,8	
Option /O	+0,35	

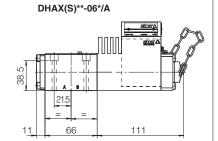




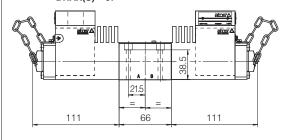
DHAX(S)\*\*-06\*



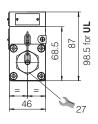




DHAX(S)\*\*-07\*

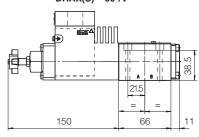


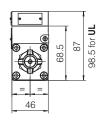
handweel manual override option  ${\it N}$ 

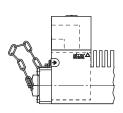


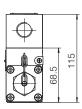
horizontal cable entrance option /O

DHAX(S)\*\*-06\*/V

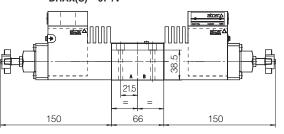








### DHAX(S)\*\*-07\*/V





# 18 RELATED DOCUMENTATION

W010 Basics for electrohydraulics in corrosive environments

W020 Summary of Atos stainless steel components

**EW900** Operating and maintenance information for stainless steel on-off valves

X010 KX800 P005 Basics for electrohydraulics in hazardous environments Cable glands for ex-proof valves

Mounting surfaces for electrohydraulic valves