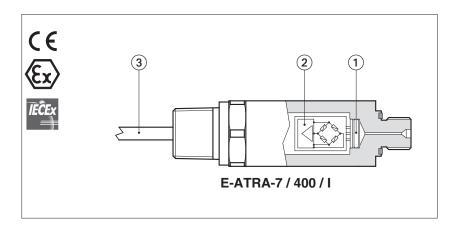
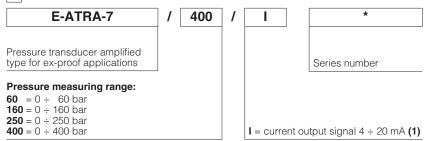


Ex-proof pressure transducers type E-ATRA-7

analog, for open and closed loop systems - ATEX and IECEx



1 MODEL CODE



Ex-proof E-ATRA-7 are pressure transducers used to measure the static and dynamic pressure.

The sensor is composed by a thin-film circuit a, with high resistance to overloads and pressure peaks.

The integrated electronic circuit b supplies an amplified voltage or current output signal, proportional to the hydraulic pressure, with thermal drift compensation.

The transducer housing and electronics housing are designed to contain the possible explosion which could be caused by the presence of the gas mixture inside the housing, thus avoiding dangerous propagation in the external environment.

E-ATRA-7 equip ex-proof proportional pressure control valves, RES execution.

They are also used in association with directional proportionals with option SP, SF to perform closed loop pressure controls:

Features:

- Factory preset and calibrated
- 5 m cáble connection c
- 1/4" GAS DIN 3852 hydraulic connection (pressure port orifice Ø 0,6 mm) IP67 protection degree
- CE mark according to EMC directive

(1) Available only with current output signal 4 \div 20 mA

2 EXPLOSION PROOF CERTIFICATION MAIN DATA

ATEX certification IECEx certification		II 2G Ex db IIC T6T1 Gb Ex db IIC T6T1 Gb		
Temperature class (only for Group II)	Т6	Т5	T4	
Surface temperature	≤ 85 °C	≤ 100 °C	≤ 135 °C	
Ambient temperature	-40 ÷ +60 °C	-40 ÷ +75 °C	-40 ÷ +102 °C	
Mechanical construction	Flame proof housing classified E	Flame proof housing classified Ex d, according to EN 60079-0: EN 60079-1		
Electrical connection	Type: 5 m cable 2 wires + shield	Type: 5 m cable 2 wires + shield		
Special features	Available on request with FM, CS For further details, please contact	Available on request with FM, CSA, EAC, INMETRO and KAZINMETR certification For further details, please contact Atos technical department		

3 MAIN CHARACTERISTICS OF EX-PROOF PRESSURE TRANSDUCER

Pressure measuring range	0 ÷ 60/160/250/400 bar; other values availables on request Note: negative pressure can damage the pressure transducer	
Overload pressure	2 x FS without exceeding 600 bar	
Burst pressure	5 x FS without exceeding 1700 bar	
Response time	≤ 1 ms	
Thermal drift (0 ÷ +80 °C)	@ zero: ≤ ±0,02 % FS/°C max - @ FS: ≤ ±0,02 % FS/°C max	
Accuracy	≤ ±0,5 % FS	
Non-Linearity	≤ ±0,2 % of FS (BFSL) as per IEC 61298-2	
Fluid Compatibility	Hydraulic oil as per DIN51524535 for other fluid please contact Atos technical department	
Power supply	24 VDC nominal; maximum range 10 ÷ 30 Vpc	
Output signal	Current output signal 4 ÷ 20 mA (2 wire); for max load see section 5	
Wiring protections	Against reverse polarity on power supply and short-circuit on output signal	
Materials	Wetted parts: stainless steel and Elgiloy®; seals: FPM	
Mass	Approx. 240 g	
Electromagnetic compatibility (EMC)	EN 61326 emission (group 1, class B) and immunity (industrial application)	
Vibration resistance	20 g according to DIN EN 60068-2-6	
Shock resistance	1000 g according to DIN EN 60068-2-27	
Protection class	IP67	

Notes: FS = Full Scale; BFSL = Best Fit Straight Line

4 INSTALLATION AND COMMISSIONING

4.1 Warning

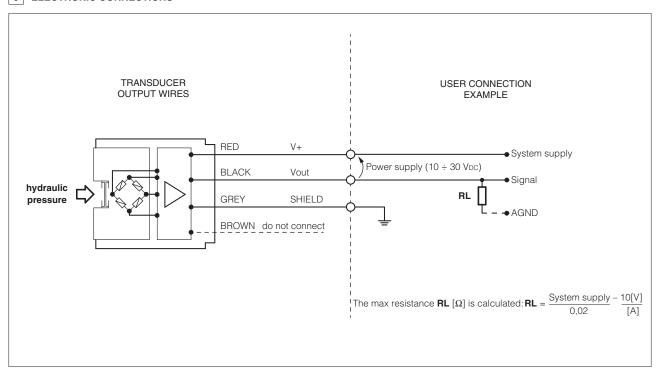
E-ATRA-7 transducers have to be installed as near as possible to the point where the pressure have to be measured, taking care that the oil flow is not turbulent.

4.2 Commissioning

Install the transducer in the hydraulic circuit.

Switch-off the power supply before connecting and disconnecting the transducer cable as shown in scheme [5].

5 ELECTRONIC CONNECTIONS



6 OVERALL DIMENSIONS [mm]

